


Christmas Booklet

CONTENTS:

- 1. I SPY PUZZLE
- 2. WORDSEARCH
- 3. ADVENT CALENDAR
- 4. COLURING PAGES
- 5. CROSSWORD
- 6. LETTER TO SANTA
- 7. CHRISTMAS BINGO
- 8. THIS OR THAT?
- 9. CRAZY STORY
- 10. WORD SCRAMBLE
- 11. SALT DOUGH ACTIVITY
- 12. GIFT TAGS
- 13. FREE GIFT



 $2 \frac{1}{3}$ $4 \frac{1}{3}$



Christmas Word Search



Can you find the words hidden in the puzzle?

| С | A | N | D | Υ | С | A | N | E | R | D | С |
|---|---|---|---|---|---|---|---|---|---|---|---|
| н | X | L | P | N | н | F | Н | 0 | S | Т | S |
| J | P | I | C | A | R | 0 | L | S | I | R | Т |
| 1 | 0 | U | N | Т | I | L | 0 | Т | С | 1 | 0 |
| N | M | Y | M | G | S | A | N | Т | A | С | C |
| G | S | J | U | M | Т | 0 | Н | K | I | K | K |
| L | Т | В | G | S | M | E | R | R | Y | 0 | ı |
| E | L | F | В | 0 | A | N | D | K | R | Т | N |
| R | R | P | R | Ε | S | E | N | Т | S | E | G |
| P | Т | R | A | E | I | С | Т | Т | R | 1 | S |
| D | F | C | 0 | N | F | Н | S | A | A | E | N |
| R | E | I | N | D | E | E | R | X | Y | E | E |

| CANDY CANE | JINGLE | CAROLS | JOY |
|------------|--------|----------|------|
| CHRISTMAS | SANTA | REINDEER | ELF |
| STOCKINGS | MERRY | PRESENTS | TREE |



COLOUR ONE PICTURE EACH DAY!


SIMPLE COLOURING PAGE



ADVANCED COLOURING PAGE



A Christmas Crossword



Across

- **2.** The month of this holiday
- 3. Where Santa lives
- **7.** A famous character made of snow
- **8.** Naughty children get this in their stockings
- **10.** We decorate the tree with these shiny strips

- 11. The wise men followed this to find Jesus
- **14.** They visited the baby Jesus
- **15.** The night before

Down

- 1. We put these on the tree
- **4.** The place of Jesus' birth

- 5. A time of no school
- **6.** This reindeer's name starts with a 'V'
- 9. Mr Claus' first name
- **12.** Eight of these animals pull Santa's sleigh
- **13.** This holiday celebrates the birth of...





MY NAME IS

I'M YEARS OLD

THIS YEAR I HAVE BEEN MOSTLY

VERY NICE



NAUGHTY



THIS YEAR I'M WISHING FOR:



WITH LOVE



25 DAYS OF CHRISTMAS

BINGO LIST
























GO SEE XMAS LIGHTS





























Christmas this or that

| REAL TREE | ARTIFICIAL TREE | |
|--------------------------|---------------------|---|
| | | |
| WHITE LIGHTS | MULTICOLORED LIGHTS | 6 |
| | | |
| CLASSIC CHRISTMAS MOVIES | NEW RELEASES | |
| | | |
| EGGNOG | HOT CHOCOLATE | |
| | | |
| GINGERBREAD COOKIES | SUGAR COOKIES | |
| | | |
| STOCKINGS | PRESENTS | |
| | | |
| UGLY SWEATER PARTY | FORMAL DINNER | |
| | | |
| NEW YEAR'S EVE | CHRISTMAS EVE | |

CHRISTMAS MAD LIBS

A Christmas Story

| It was Christmas Eve, andnam | e was | feeling | adjective . | |
|--|--------------|---------------|---------------|--|
| They had been waiting for this day all year long, and now it was | | | | |
| finally here. They had spent the da | y [verbe | ending in -in | g] and | |
| [verb ending in -ing] with their fo | ımily, but n | ow it was | time for bed. | |
| As they lay in bed, they heard a no | ise outside | . They jum | ped out of | |
| bed and ran to the window to see | what was ç | going on. | To their | |
| surprise, they saw | flying throu | gh the sky | '. | |
| It was Santa Claus and hisadje | ctive rei | indeer! | | |
| name was so excited tha | t they ran t | to the livin | g room to | |
| see if Santa had left any presents. To their delight, there were | | | | |
| number presents under the tree. Th | ey tore op | en the wro | apping paper | |
| to reveal adjective gifts. Afte | r opening p | oresents, | name | |
| and their family sat down to a deli | cious meal | of <u>no</u> | un and | |
| noun . They laughed and | talked and | enjoyed e | ach other's | |
| company. As the night wore on, | name | started | to feel | |
| adjective . They knew it was ti | me to go to | o bed, but | they didn't | |
| want the night to end. They closed | their eyes | and drifte | d off to | |
| sleep, dreaming of all the wonderf | ul things th | at Christm | nas had | |
| brought. | | | | |



CHRISTMAS

WORD SCRAMBLE



Unscramble the festive words below

SALT DOUGH ORNAMENTS

(10 minutes prep

3-4 hours baking



Ingredients

1 Cup plain flour (250g) 1/2 cup table salt (125g) 1/2 cup water (125ml)

Method

- 1. Set oven to lowest heat.
- 2. Combine all ingredients in a bowl until it comes together
- 3. Roll the salt dough onto a silicone mat or lightly floured bench to a thickness of around 5mm.
- 4. Use biscuit cutters to shape your ornaments.
- 5. Press the tip of a piping nozzle into the top of each shape to make a hole. Use a pencil if you do not have a nozzle. Dont make it too close to the edge or it wont hold the ribbon.
- 6. Bake ornaments for around 3-4 hours until solid. Leave to cool completely.
- 7. Decorate with acrylic paint, felt pens, glitter (if youre crazy lol) and then tie your ribbon through the hole and hang on the tree.





















PHOTOGRAPHY GIFT















As an extra gift, included in this free download is a special photography offer perfect for your family or to gift to another!

- Full length photoshoot (value \$200)
 - 5x7 fine art print (value \$150)
- Viewing and ordering appointment (value \$100)
 - Free 8x10 woodmount desktop (value \$290)

\$740 value for just **\$99**

Book any available session within the next 12 months.

To lock in your deal and get more info, head to the registration link on the website and use the special offer code: XMAS99

https://www.brisbanenewbornphotography.com.au/gift-certificates

Special code valid December 1 - January 31

(ps. you don't need to print this page of the booklet)